PROJECT: TYPE: QTY:

EDGE SPOT

Adjustable Spot Head





FEATURES

Edge Spot seamlessly attaches to the EDGE knife-edge extrusion system using a magnetic attachment solution. Lockable screw mounting option is also available.

This versatile spot head has a full range of mobility and is field changeable, allowing for placement adjustments throughout EDGE extrusion.

Offered in 2700K to 6000K and Warm Dim (3000K-1800K)

Available in 10W, 20W, 25W, 30W, and 40W option and delivers up to 3500 lumens.

See EDGE PROFILE and SLOT CHANNEL spec sheet

SPECIFICATIONS





Input Voltage	100-277V AC
Wattage	10W - 40W
Delivered Lumens	750LM - 3500LM
ССТ	2700K-6000K, D2W (3000K-1800K)
CRI	80Ra & 90Ra
Beam Angle	15°/24°/ 38°
Tilt / Rotation	Horizontal90° Vertical 180°
Dimming	Trial / 0-10v (100%-1%)
Lamp Life	50,000Hr
Environment	Dry / Damp
Operating Temp	20° F - 40° F

Ordering Code:

Series	Size
EDSP	10W 737Lm
	15W 1142Lm
	20W 1669Lm
	25W 2114Lm
	30W 2548Lm
	40W 3397Lm
	*Delivered 80CRI/3000K

	CCT	Optic
		Degree
27K	2700K	15D 15 Degree
30K	3000K	24D 24 degree
35K	3500K	38D 38 degree
40K	4000K	
WD	Warm Dim	
TW	Tunable White	

F	inish		Accesso
wн	White	н	Honeycom
BL	Black	s	Insulation

Accessory	Base		
Honeycomb Lens	М1	Adj w/ magnetic base	
Insulation Contact	M2	Retracting Arm w / magnetic base	
	S1	Retracting Arm w / screw base	

	Driver		
ELV	ELV/TRIAC Phase Cutting 3%		
D10	0/1-10V (100% - 1%)		
DAL	DALI-2 Dim to off 0.1%		
P01	Premium Driver 0.1% LOG		





PROJECT: TYPE: QTY:

EDGE SPOT

Adjustable Spot Head



Dimensions and Mounting Options

10W

15W

20W

25W

30W

40W



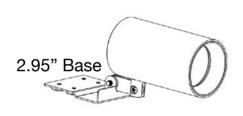




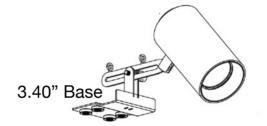




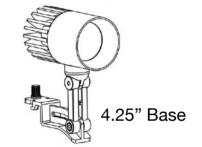




Flat adjustable arm with magnetic attachment



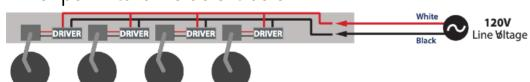
Retractable adjustable arm with magnetic attachment



Retractable adjustable arm with lockable screw attachment

Driver wiring options

Driver per fixture inside extrusion



Driver for multiple fixtures inside CLASS 2

WIRING Driver Black Slack S

Remote driver outside excursion up to 50'







PROJECT: TYPE: QTY:

EDGE SPOT

Adjustable Spot Head



Installation

